

Pleasure of Dreams
COLLECTIONS





As the nights draw in and the weather turns cold, there is nowhere in the house that can bring quite as much pleasure as a warm, comfortable, cozy mattress. With over two decades old of experience and craftsmanship Guhdo presented 'The Pleasure of Dreams'. To all aspects of delivering supremacy in quality is closely related to the choice of material, sourcing our material has become cherry picking. Not only we search for the best, we get the best to deliver the supremacy in quality for all of our product range. The desire to create a masterpiece of luxury and comfort has been our pride and joy. Every detail every corner is designed to bring the best out of our mattress.

Ultimate Series	4
Indulgence	6
Posture Care	8
Back Health	10
Back Pedic	12
Individual Series	14
Individual Contour	16
Individual Response	10
Individual Support	20
Executive Series	22
Diamond Dream	24
Ruby Dream	26
Sapphire Dream	28
Emerald Dream	30
Grand Sleep	32

Family Series	34
Multi Bed Ruby Dream	36
3 in 1 Clever Kids	38
2 in 1 Ruby Dream	40
2 in 1 Sapphire Dream	42
Accessories	43
Latex Cushion,	
Pressurized Foam Cushion,	
Mattress Protector,	
Pillow and Bolster	
Comfort Level	44
Specification Details	45



# ULTIMATE SERIES

To ensure the delivery of supreme breathability and temperature control, only the paramount of latex material is being used. With variable support zone that conform to our body contour, the Ultimate Series by Guhdo Spring Bed never fail to provide the perfect slumber.



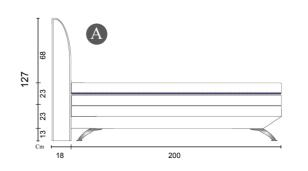


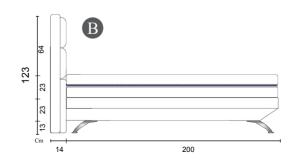
# **INDULGENCE** TM

COMFORT LEVEL MEDIUM FIRM

It's all about Indulging. Covered with exceptional soft fabric, the 7 zone latex naturally tailored to every individual needs. Thus providing splendid support form head to toe. Snuggle down every night and indulge your sleep in every possible imagination.







<sup>\*</sup> Measurement may vary according to product development. A tolerance of ± 2cm is allowed and not product default.

## **SPECIFICATION**

## COMFORT







GORGEOUS

EMBROIDERED

**SUPPORT** 



NATURAL LATEX



DURABLE CONSTRUCTION DESIGN

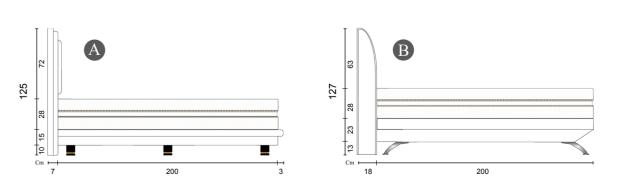


# POSTURE CARE<sup>TM</sup>

COMFORT LEVEL FIRM

The gentle touch of latex layer combines with pocketed spring result in comprehensive sleep sensation. It retains body contour and provide perfect support with pinpoint accuracy for your backbone. Posture Care, the perfect choice for the perfect slumber.





 $<sup>^{\</sup>star}$  Measurement may vary according to product development. A tolerance of  $\pm$  2cm is allowed and not product default.

## SPECIFICATION

## COMFORT



KNITTED FABRIC











NATURAL LATEX LAYERS

**SUPPORT** 








POCKET SPRING POCKETED SPRING

300 SERIES





DURABLE CONSTRUCTION DESIGN

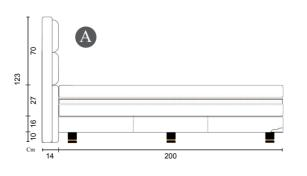


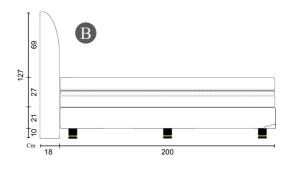
# BACK HEALTH

COMFORT LEVEL EXTRA FIRM

Design to maximise support, Back Health, the foundation of our healthy mattress incorporated spectacular fabric design, 6 turn spinal spring, 5 zone posture support and edge protection to address your entire healthy sleep essential.







<sup>\*</sup> Measurement may vary according to product development. A tolerance of ± 2cm is allowed and not product default.







EXCEPTIONAL KNITTED FABRIC





NATURAL LATEX FOAM LAYERS











**FOUNDATION** 



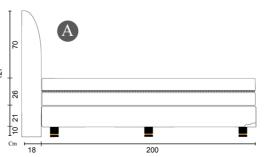


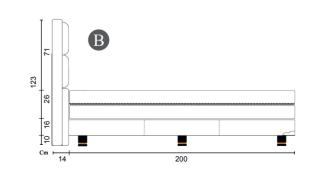
# BACK PEDIC TM

COMFORT LEVEL EXTRA FIRM

Back Pedic is prefabricated with high quality ventilated natural latex and extra hard pressurized foam. The pairing of these excellent material results in outstanding back support exceeding our expectations. It's an affordable luxury.







<sup>\*</sup> Measurement may vary according to product development. A tolerance of ± 2cm is allowed and not product default.

## **SPECIFICATION**

## COMFORT







KNITTED FABRIC

EXQUISITE QUILT





NATURAL LATEX LAYERS

**SUPPORT** 





PRESSURIZED FOAM



**FOUNDATION** 




DURABLE CONSTRUCTION DESIGN

# INDIVIDUAL SERIES

With multiple independent pocketed springs, the precise amount of support is given to each specific body contour. Thus creating a sculpture of pressure relives point. Feel rejuvenated and refresh every morning with Guhdo Spring Bed Individual Series.





13







KNITTED FABRIC



PANEL

QUILT DESIGN

VENTILATED NATURAL LATEX LAYERS



FOAM LAYERS



CONTOUR

EMBROIDERED

LABEL



### **SUPPORT**



8 TURN BARREL POCKETED SPRING POCKETED SPRING



MULTI LAYER POCKET SUPREME EDGE SPRING 600 SERIES PROTECTION

**FOUNDATION** 



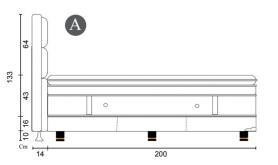
DURABLE CONSTRUCTION DESIGN

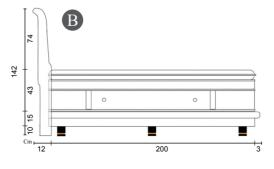
## **INDIVIDUAL COUNTOUR**<sup>TM</sup>

COMFORT LEVEL MEDIUM FIRM


The most luxurious mattress enjoys a happy amalgamation of elegance, comfort and warmth. Equipt with advance support system such as Multi Layer Pocket Spring, Supreme Edge Protection and coverd in exclusive comfort layer, Guhdo Individual Contour, truly is Luxury redefine.







<sup>\*</sup> Measurement may vary according to product development. A tolerance of ± 2cm is allowed and not product default.



## COMFORT



KNITTED FABRIC



PANEL QUILT



NATURAL LATEX LAYERS



FOAM LAYERS





EMBROIDERED



PREMIER PLUSH

### **SUPPORT**





POCKETED SPRING POCKETED SPRING 300 SERIES



## **FOUNDATION**



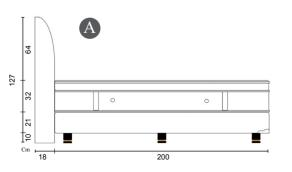
DURABLE CONSTRUCTION DESIGN

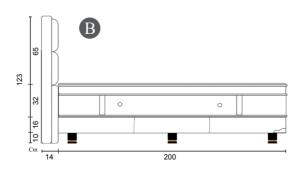
## INDIVIDUAL **RESPONSE**<sup>TM</sup>

COMFORT LEVEL MEDIUM FIRM

Calm your mind and body on this mattress. with 3D Brilliant Panel Quilt Design and Honeycomb Pocketed Spring. Individual Response helps to release all the tension build throughout the day and waking up feeling refresh and energized every morning.







<sup>\*</sup> Measurement may vary according to product development. A tolerance of ± 2cm is allowed and not product default.

HEADBOARD : LEGACY FOUNDATION: LEGACY

## COMFORT



KNITTED FABRIC



JUMBO QUILT





EMBROIDERED LABEL

**SUPPORT** 









## **FOUNDATION**



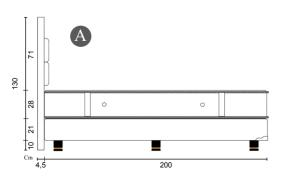
DURABLE CONSTRUCTION DESIGN

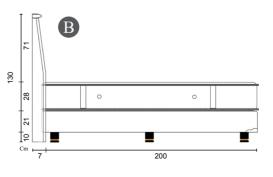
## **INDIVIDUAL SUPPORT**<sup>TM</sup>

COMFORT LEVEL FIRM

Much of Individual Support luxurious looks and cozy feel can be accredited to its Pocket Spring Support System and its Exquisite 3D Brilliant Jumbo Quilt Design. These are one of the many essential components of our Individual Series. Its luxury at its simplest form.







<sup>\*</sup> Measurement may vary according to product development. A tolerance of ± 2cm is allowed and not product default.





# EXECUTIVE SERIES

Our Guhdo Spinal Spring rewards every individual with essential comfort in every sleep. Highly praised for its quality and ability to provide cozy and comfortable sleep the Executive Series is the epitome for delivering a good night's sleep.



21

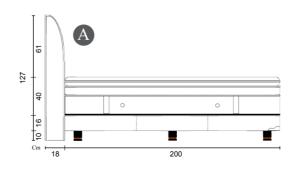


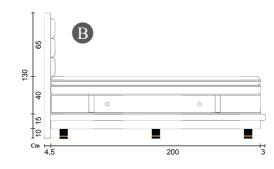
# Diamond Dream

COMFORT LEVEL MEDIUM FIRM

In many ways this mattress is the ultimate luxury and sophistication. The only mattress equipped with the Multi Layer Spinal Spring Technology, Diamond Dream seamlessly elope your every night into serenity of luxury and dream.







<sup>\*</sup> Measurement may vary according to product development. A tolerance of ± 2cm is allowed and not product default.

## SPECIFICATION

## **COMFORT**





KNITTED FABRIC QUILT DESIGN





LATEX LAYERS







## **SUPPORT**











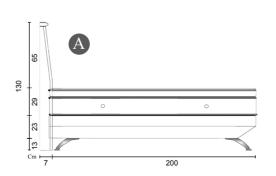


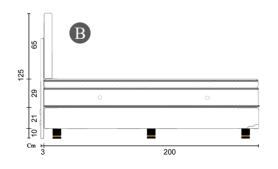
# Ruby Dream<sup>TM</sup>

COMFORT LEVEL MEDIUM FIRM

Ruby Dream combines luxury with a touch of classic and modern design. Its 6 Turn Spinal Spring Support and Ventilated Natural Latex layer grants every person the promise of flawless night's rest.







<sup>\*</sup> Measurement may vary according to product development. A tolerance of ± 2cm is allowed and not product default.

## **SPECIFICATION**

## COMFORT



KNITTED FABRIC







## **SUPPORT**





SPINAL SPRING SPRING 180 SERIES





DURABLE CONSTRUCTION DESIGN

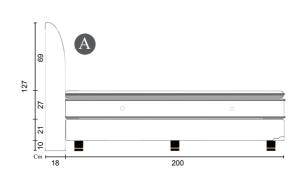


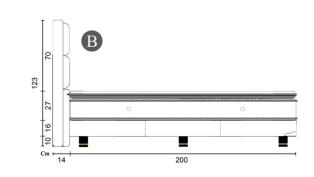
# Sapphire Dream

COMFORT LEVEL MEDIUM

With Deluxe Pillow Top Layer and Exceptional Knitted Fabric, Sapphire Dream is the ultimate mattress to perfect tranquility. Providing sufficient support and comfort, Sapphire Dream the notable reinvention of blissful slumber.







<sup>\*</sup> Measurement may vary according to product development. A tolerance of ± 2cm is allowed and not product default.

## **SPECIFICATION**

## COMFORT





SAPPHIRE

JUMBO QUILT

### **SUPPORT**









DURABLE CONSTRUCTION DESIGN

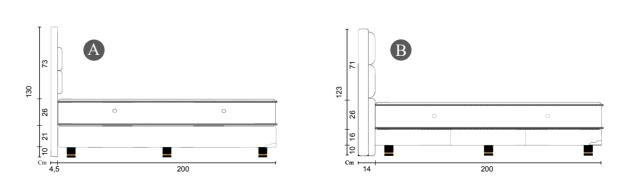


# Emerald Dream

COMFORT LEVEL FIRM

Inspired by passion, Emerald Dream is designed for optimum sleeping comfort. The 6 Turn Spinal Spring, Edge & Corner Guard Support is the soul for its stunning comfort. Discover the perfect scantury every night with Guhdo Emerald Dream.





<sup>\*</sup> Measurement may vary according to product development. A tolerance of ± 2cm is allowed and not product default.

## **SPECIFICATION**

## COMFORT





KNITTED FABRIC



GORGEOUS EMBROIDERED LABEL

## **SUPPORT**









DURABLE CONSTRUCTION DESIGN

## COMFORT









GORGEOUS EMBROIDERED

## **SUPPORT**





## **FOUNDATION**





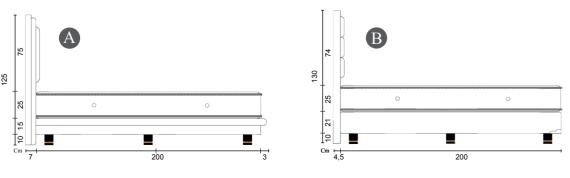
DURABLE CONSTRUCTION DESIGN

# Grand Sleep

COMFORT LEVEL MEDIUM

Slumber on the latest 3D Continuous Quilting and waking up every morning feeling refresh. The Grand Sleep is the perfect mattress for opulent night of slumber.





<sup>\*</sup> Measurement may vary according to product development. A tolerance of ± 2cm is allowed and not product default.




# FAMILY SERIES

Guhdo Family Series sits eloquently in the bedrooms. Providing much space for the little one to explore, learn and grow. The patented Easy Fit and compact design will reduce bedroom chores significantly as fitting bed cover never been any simpler.





33

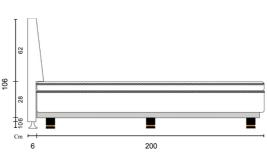


## Multi Bed Ruby Dream TM

COMFORT LEVEL MEDIUM FIRM

Multi Bed Ruby Dream reveals our passion for design and innovation. With its low rise design not only it freed space. It is suitable for all age groups. Its Compact Spinal Spring Covered with Premier Plush Top will provide the support needed for optimal rest night after night.





<sup>\*</sup> Measurement may vary according to product development. A tolerance of ± 2cm is allowed and not product default.

## **SPECIFICATION**

## COMFORT





JUMBO TACK & JUMP EMBROIDERED

NATURAL

LATEX LAYERS



FOAM LAYERS



## **SUPPORT**







SPRING 180 SERIES

## DESIGN

MULTIBED PATENTED ID ID 0013159-D




# 3 in 1 Clever kids<sup>TM</sup>

COMFORT LEVEL FIRM

3 in 1 Clever Kids, Innovative design that will bring plenty of space in the room. Hard Pressurized Foam is used for the benefit of maximum support and lightness in movability. The versatile 3 in 1 Clever Kids equipped with a space saving shelf for storage purposes.





<sup>\*</sup> Measurement may vary according to product development. A tolerance of ± 2cm is allowed and not product default.

## **SPECIFICATION**

## COMFORT



PATTERN LINK

CLEVER





**SUPPORT** 





# 2 in 1 Ruby Dream

COMFORT LEVEL TOP BED

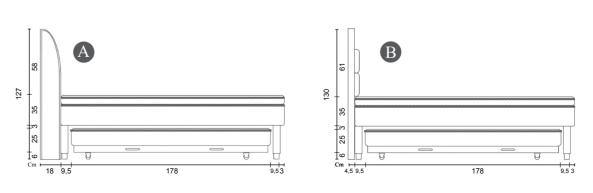
**MEDIUM FIRM** 

COMFORT LEVEL SLIDING BED

**MEDIUM** 

Its design that allows 2 in 1 Ruby Dream to seamlessly save space. With Ventilated Natural Latex layer and Premier Plush Top one can be assured to enjoy a comfortable sleep night after night.





<sup>\*</sup> Measurement may vary according to product development. A tolerance of ± 2cm is allowed and not product default.

## **SPECIFICATION**

## COMFORT







KNITTED FABRIC

JUMBO TACK &



LATEX LAYERS







## **SUPPORT**





SPRING 180/130

### DESIGN

2 IN 1 EASY FIT PATENTED ID ID 0013158-D



# 2 in 1 Sapphire Dream

COMFORT LEVEL TOP BED

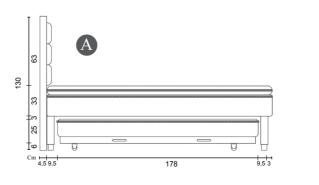
**MEDIUM FIRM** 

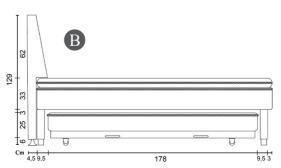
COMFORT LEVEL SLIDING BED

**MEDIUM** 

One of the many Innovative ideas in this design is the Easy Fit System. Equipped with Easy Fit System, Deluxe Pillow Top and Compact Spinal Spring, theres nothing like 2 in 1 Sapphire dream.







<sup>\*</sup> Measurement may vary according to product development. A tolerance of ± 2cm is allowed and not product default.

## SPECIFICATION

## **COMFORT**





JUMBO TACK & JUMP







**SUPPORT** 

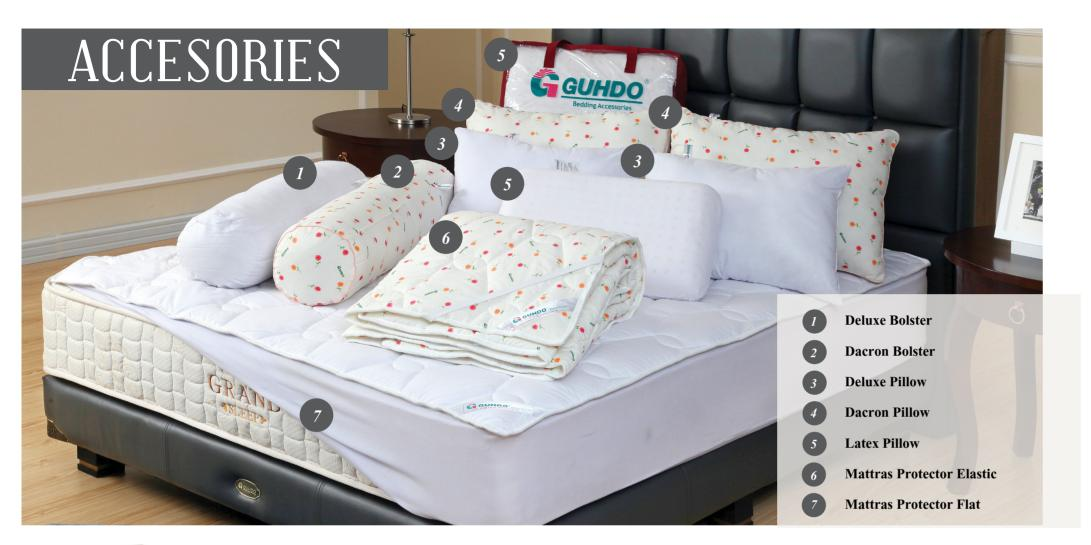






## DESIGN

2 IN 1 EASY FIT PATENTED ID ID 0013158-D





## Latex Cushion

Ventilated Natural Latex layer covered in our exclusive knitted fabric. Most suitable for adding latex comfort layers to your mattress.



## Pressurized Foam Cushion

Pressurised Foam Cushion is suitable for any room. It's soft surface is suitable either for adding comfort layer or just as a cushion for any occasion.

## **Comfort Level**

<b>Mattress Collection</b>	EXTRA FIRM	FIRM	MEDIUM FIRM	MEDIUM
INDULGENCE				
POSTURE CARE				
BACK HEALTH				
BACK PEDIC				
INDIVIDUAL CONTOUR				
INDIVIDUAL RESPONSE				
INDIVIDUAL SUPPORT				
DIAMOND DREAM				
RUBY DREAM				
SAPPHIRE DREAM				
EMERALD DREAM				
GRAND SLEEP				
MULTI BED RUBY DREAM				
3 IN 1 CLEVER KIDS				
TOP BED 2 IN 1 RUBY DREAM				
SLIDING BED 2 IN 1 RUBY DREAM	M			
TOP BED 2 IN 1 SAPPHIRE DREAM	M			
SLIDING BED 2 IN 1 SAPPHIRE D	REAM			

## SPECIFICATION DETAILS SUPPORT —



#### 7 ZONE LATEX SUPPORT

7 zone of different density to give a complete support and offer the natural body alignment from head to toe. Resulting in rejuvenating sleep



#### 6 AND 8 TURN BARREL POCKET SPRING

Precompressed pocketed spring to provide pinpoint support accuracy. It is desiged to maintain our natural body alignment



#### 4 AND 6 TURN SPINAL SPRING

Spinal Spring coil provides elastic support throughout the sleeping surface, resulting in a more relaxing sleeps.



#### EXTRA HARD PRESSURIZED FOAM

Providing extra firm sleep surface, which is most notable in relieving most back pain related problem.



#### MULTI LAYER POCKET SPRING 600 SERIES

The Multi Pocket Layer 600 series provides the most generous amount of support. With more pocket coils it is notable for tremendous pressure relive point.



#### HONEYCOMB POCKET SPRING 300 SERIES

The honeycomb arrangement gives 60 % more coil count /m2. Resulting in more area coverage and responsive support for your body.




#### MULTI LAYER SPINAL SPRING 310 SERIES

With the highest Spinal Spring coil counts. Its elastic spring will distribute the body weight equally through out the mattress and improving relaxation.



#### COMPACT 130.145.180 SPINAL SPRING SERIES

Each numbers are designed specifically to cater different body weight for maximum benefit and serenity during sleep.



#### 5 ZONE POSTURE SUPPORT

Giving extra support where its needed most. The 5 zone posture support concentrate most on the lumbar



#### SUPREME EDGE PROTECTION

High density foam surrounding the mattress outer coil. To help create more room for your sleeping comfort. So you can sleep right to the edge without rolling off and to prevent sagging borders.



#### EDGE CORNER SUPPORT

Encasing the outer coil and corner of the mattress with tube like high density foam to provide support for the edge and corner.



#### SPINAL CARE

Providing excellent amount of support for your backbone and ensuring each section of the contour is well supported

## ---- COMFORT ----



#### EXCEPTIONAL KNITTED FABRIC

**EXQUISITE QUILT DESIGN** 

mattress and comfortable sleep.

All our fabric is carefully chosen for your perfect slumber experience. Each fabric it tested for its strength and softness for the perfect nights sleep.

Luxurious quilt design for the stunning look of your

3D BRILLIANT PANEL QUILT DESIGN

The most advance quilting designs ever produces

for your comfort. The beautiful extra plush guilt is

brilliantly designed to provide luxury and comfort



#### GORGEOUS EMBROIDERED LABEL

Beautifully design embrodery label for your mattress to for its luxurious looks.



## VENTILATED NATURAL LATEX

Ventilated Natural Latex provides the perfect sleep surface as it offers natural body contour alignment and comfortable sleeping position all night long.



#### WASHABLE ZIPPER COVER

The cover can be remove and clean for your hygienic and comfortable sleep every night.



### PRESSURIZED FOAM LAYERS

High density foam to add extra firmness to the mattress. For optimum back support throughout the night.



### CONTOUR PLUSH PILLOW TOP

A comfortable Contour Plush Pillow Top that provides the ultimate body pampering for a more relaxing night rest.



## HARD PADDING LAYERS

A hygienic layer that covers the support zone separating it from the comfort zone.



#### 3D BRILLIANT JUMBO QUILT DESIGN

3D CONTINUOUS QUILTING

your ultimate comfort.

for a more comfortable sleeping experience.

This Brilliant Jumbo Quilt design provides the

The most exclusive quilting style. With its extra

plush quilt. It provides a perfect sleep surface for



### PREMIER PLUSH TOP

The perfect plush top for an exceptional plush feel



that brings tranquility every night.

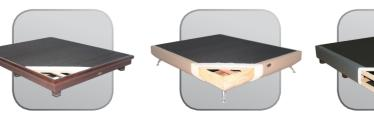


#### DELUXE PILLOW TOP

Comfortable pillow top that provides the ultimate total body rejuvenation. Supporting your body with the gentle feel.



## — FOUNDATION —



### DURABLE CONSTRUCTION DESIGN

The durable construction designs allow this foundation to be the Ideal mattress foundation. It provides a flat surface for even weight distributuion and absorbs shock to reduce wear and tear to the mattress.



COPYRIGHT 2014<sup>©</sup>